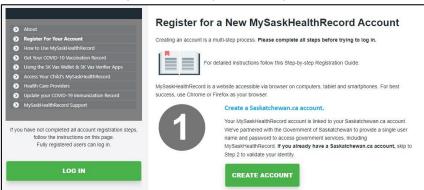
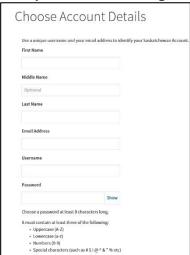


To register for MySaskHealthRecord, we suggest using a desktop or laptop computer for optimal experience. Computers and mobile devices (e.g. smart phone and tablets browsers) can be used to log in after successful registration.

Create a Saskatchewan account by going to the MySaskHealthRecord registration page and clicking "Create Account". (Attention: If you already have a Saskatchewan account, please skip to Step 8).



Complete the following fields: First Name, Last Name, Email Address, Username, and Password.



3. Choose a four digit "Saskatchewan Support Code". This is a helpful way for the Government of Saskatchewan's customer service line to verify your Saskatchewan account if you contact them for assistance.

Saskatchewan Support Code	
Choose a 4 digit code. Saskatchewan support code	s are a helpful way for customer service to locate and verify your account when you contact us.
Show	



















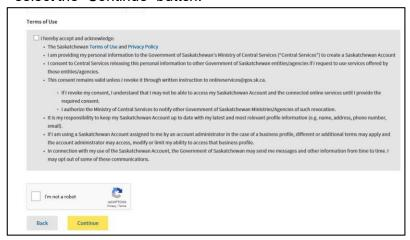








4. Accept the Government of Saskatchewan's "Terms of Use" by checking the "I hereby accept and acknowledge" checkbox. Next, check the "I'm not a robot" checkbox to complete verification. Then, select the "Continue" button.



5. A "Check Your Email" message will display on your screen. Upon seeing this message, sign into the email address you used to register your Saskatchewan account.



Attention: The activation email may take up to 10 minutes before it arrives in your email inbox. If you do not receive an activation email in your email inbox, please check your junk/spam folder for the activation email. If you are missing the activation email, try registering again and ensure the correct email address was entered. You can also request the activation email be resent by going to <a href="Saskatchewan.ca/contact-us website">Saskatchewan.ca/contact-us website</a>. In the online form (sample next page), enter the subject as: "Missing Activation Link" and request that the activation link email be sent again to the registered email address.

























6. Open the email from no-reply@saskatchewan.ca titled "Activate Your Saskatchewan Account" and select "Click this link to sign in and activate your Saskatchewan Account".



"Your account has been successfully activated" is the message you will receive after selecting the link to activate your Saskatchewan Account.

Attention: Upon receiving this message, close the Saskatchewan webpage



























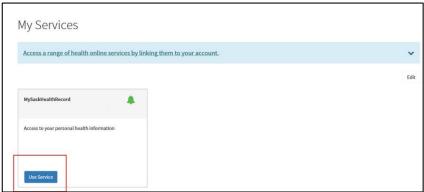
Continue with your MySaskHealthRecord registration by selecting the "Validate Identity" button in Step 2.



Sign into your Saskatchewan account using your Saskatchewan username and password.



10. On the "My Services" page, select "Use Service" in the MySaskHealthRecord box.





















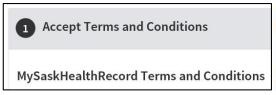






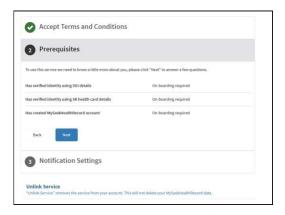


11. Scroll to the bottom of the MySaskHealthRecord Terms and Conditions, select "I consent".





12. Review the list of "Prerequisites" for MySaskHealthRecord and select "Next".



13. Complete the following fields: Last Name, Given Names, Customer Number, and Validation Number to verify your SGI photo ID details. Select the "Consent to Disclose" checkbox. Select "Next". Your last name must match on both the SGI photo ID and the Saskatchewan health card. Enter your given name(s) as they appear on your SGI photo ID. This may include a middle initial or middle name.

Use your Saskatchewan Government Insurance (SGI) issued iden	tification to validate your eHealth Account. Your personal
information is strictly used for validation of this service.	
SGI Validation Details	Finding your Customer Number
Enter your Name, Customer Number and Validation Number as	You can find the Customer Number on the front of your SGI-
it appears on your SGI Driver's Licence or SGI Non-driver Photo ID.	issued Driver's Licence or Identity Card (see 1 below).
Last Name	Saskatchêwan driver's licence
	SAMPLE, Jane
Given Names	1 Aryychord St. SPECIMEN Region, 3K SAP 2NZ
Customer Number	(2) Windows Name (2015 AUG 31 NONE 170 Cm (2015) AUG 31 NONE 170 Cm (2
	Finding your Validation Number
Validation Number	For cards issued before April 2016
	You can find the Validation Number on the front of SGI-Issued
	Driver's Licence or Identity Card (see 2 above).
Consent to Disclose:	
	For cards issued after April 2016  You can find the Validation Number on the back of SGL-issued
I consent to the disclosure of my SGI issued driver's	You can find the Validation Number on the back of SGI-issued Driver's Licence or Identity Card (see below).
license or photo ID information to enable eHealth	Driver's Electice of Identity Card (see below).
Saskatchewan to validate eHealth Account. eHealth does not	
receive any specific information about you or where you	
live. We only receive general confirmation that you meet the	
minimum age requirements and are a resident of	CLASS: MW2345790
Saskatchewan. I certify that the driver's license or photo ID information provided is my personal information.	ENDORSEMENTS (Code): #ESTRICTOR'S Chief.). In montropylis A gleometric feel bring
	Validation Number 0194303015  You must declare any medical sandition that 1985 AUG 15 driver's licence 448 Tames

#### Attention:

Please ensure your SGI photo ID is the mostrecent issued ID that you have, and that you are entering your given name and validation numberexactly as seen on the card.

Validation numbers must be 10 digits if your validation number is only 9 digits, please add a zero in front





















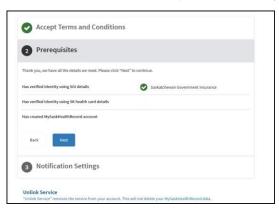






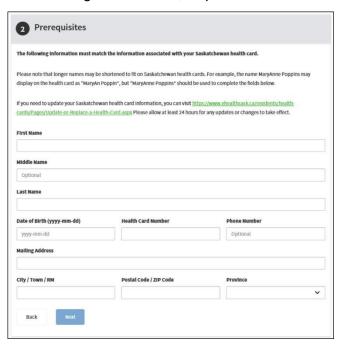


14. Review the list of "Prerequisites" for MySaskHealthRecord and select "Next".



15. Verify your Health Card information and select "Next". Please ensure you enter your full name. Do not use initials or short from names. Please do not add spaces in the Health Card number or postal code.

Attention: Your information will be verified against details associated with your Saskatchewan health card. If changes are required to your health card information, please visit eHealthSask.ca/residents/health-cards Any updates to your health card information will require 24 hours before changes take effect, so please wait for at least 24 hours before continuing with your registration.

















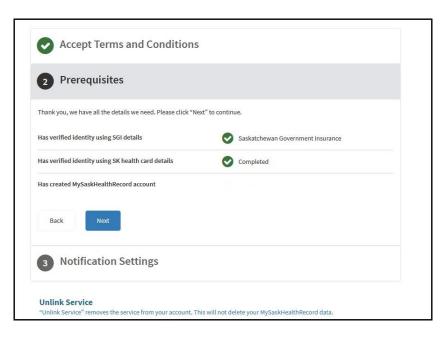




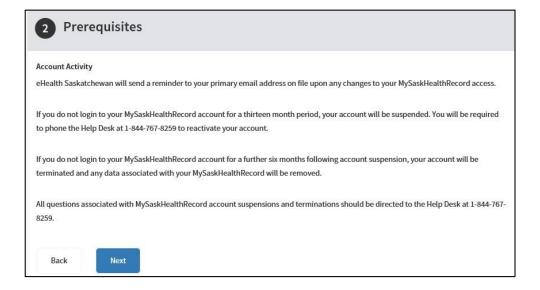




16. Review the list of "Prerequisites" for MySaskHealthRecord and select "Next".



**17. The following "Account Activity" message** will be displayed after validating your health card details. Review and select "Next".























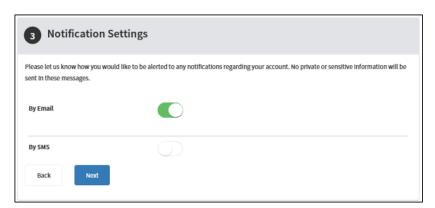




18. You will receive confirmation that all the prerequisite information is complete. Select "Next".



19. Select "Next" on the "Notification Settings" page.



20. Your MySaskHealthRecord application is now complete. Select "Apply".







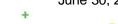




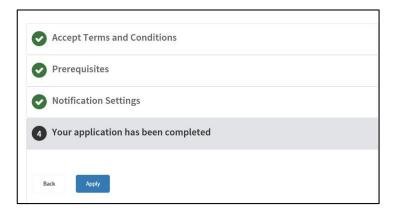






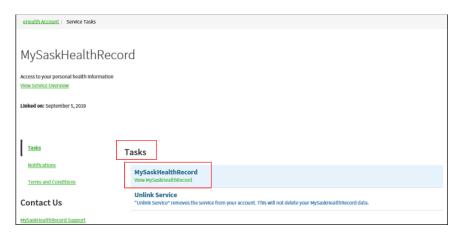






21. Under the heading "Tasks", select "View MySaskHealthRecord".

Attention: Please allow up to 24 hours before provincial data is available.



22. You now have access to MySaskHealthRecord to view your personal health information.















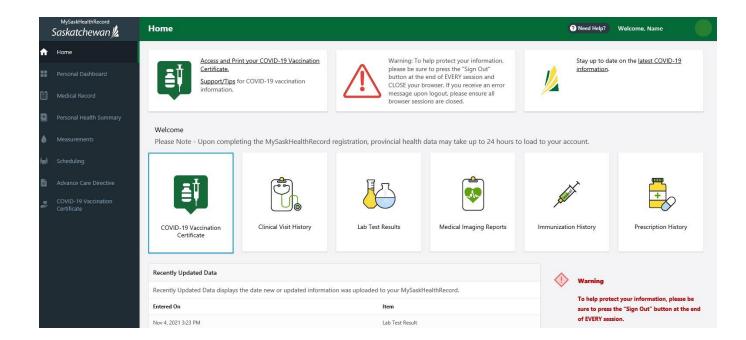






































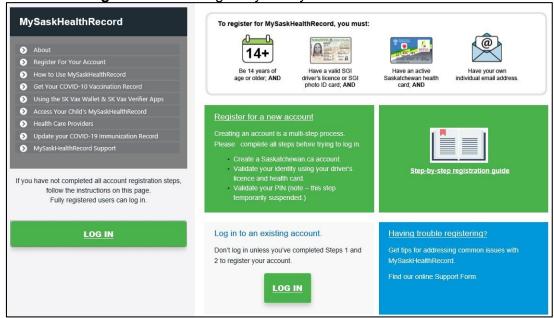


#### Logging into MySaskHealthRecord

1. Visit eHealthSask.ca and select the MySaskHealthRecord tab (eHealthSask.ca/MySaskHealthRecord)



2. Select the "Log In" button to log into your MySaskHealthRecord account.



























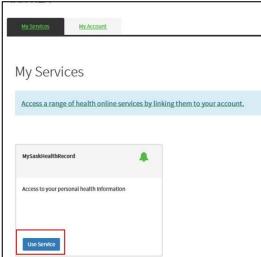




3. Log in using your Saskatchewan username and password.



4. On the "My Services" page, select "Use Service" in the MySaskHealthRecord box.



5. Under the heading, "Tasks" select "View MySaskHealthRecord".















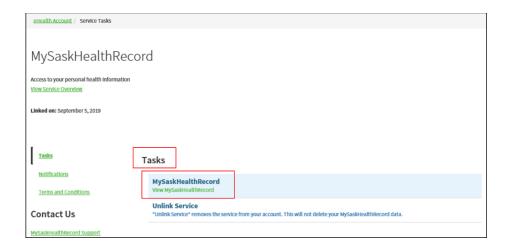












6. You now have access to MySaskHealthRecord to view your personal health information.

